

# 22-23 Climate Survey for Parents/Guardians

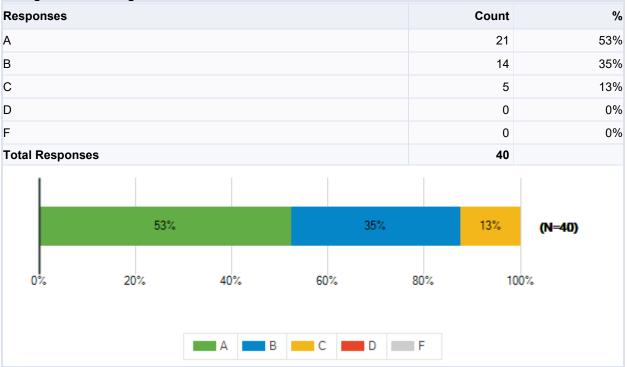
Survey Results

**Thomas Elementary** 

Lamar Consolidated ISD February 1 - 22, 2023



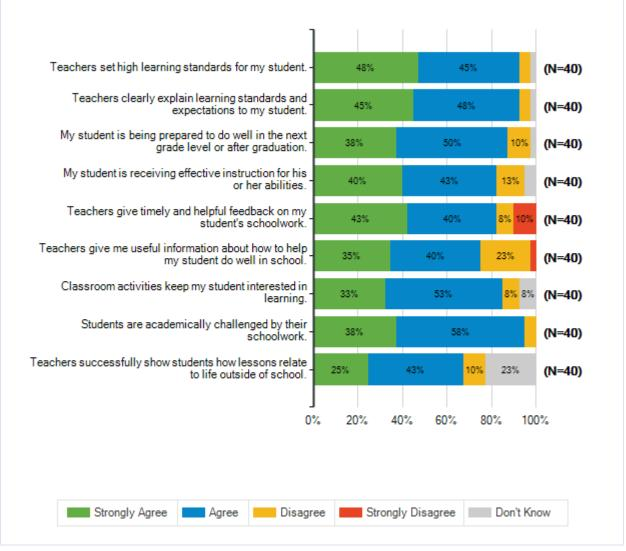
Students receive grades of A, B, C, D or F to report the quality of their work. What grade would you give the overall quality of the education at your student's school? On this scale, A represents outstanding, C is average and F is failing.



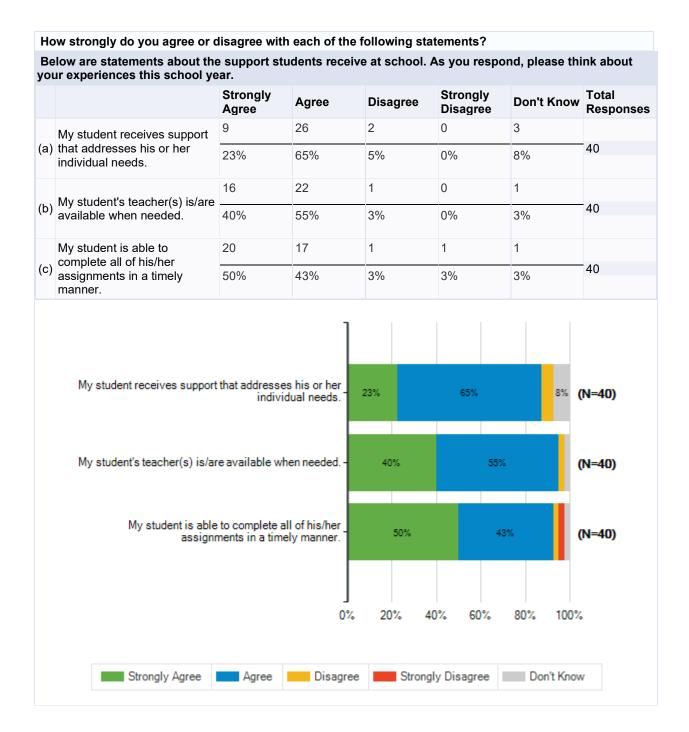
#### How strongly do you agree or disagree with each of the following statements?

Below are statements about the quality of education your student receives at this school. As you respond, please think about your experiences this school year.

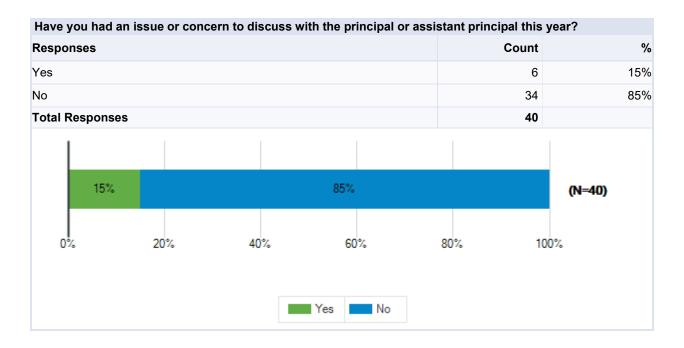
		Strongly Agree	Agree	Disagree	Strongly Disagree	Don't Know	Total Responses
	Teachers set high learning	19	18	2	0	1	
(a)	standards for my student.	48%	45%	5%	0%	3%	40
	Teachers clearly explain	18	19	2	0	1	
(b)	learning standards and expectations to my student.	45%	48%	5%	0%	3%	40
	My student is being prepared	15	20	4	0	1	
(c)	to do well in the next grade level or after graduation.	38%	50%	10%	0%	3%	40
	My student is receiving	16	17	5	0	2	
(d)	effective instruction for his or her abilities.	40%	43%	13%	0%	5%	40
	Teachers give timely and	17	16	3	4	0	
(e)	helpful feedback on my student's schoolwork.	43%	40%	8%	10%	0%	40
	Teachers give me useful	14	16	9	1	0	
(f)	information about how to help my student do well in school.	35%	40%	23%	3%	0%	40
		13	21	3	0	3	
(g)	Classroom activities keep my student interested in learning.	33%	53%	8%	0%	8%	40
	Students are academically	15	23	2	0	0	
(h)	challenged by their schoolwork.	38%	58%	5%	0%	0%	40
	Teachers successfully show	10	17	4	0	9	
(i)	students how lessons relate to life outside of school.	25%	43%	10%	0%	23%	40



		Strongly Agree	Agree	Disagree	Strongly Disagree	Don't Know	Total Responses
	There is a teacher, counselor, or other staff member to	16	20	1	0	3	
a)	whom my student can go to for help with a school problem.	40%	50%	3%	0%	8%	40
	There is a teacher, counselor, or other staff member to	15	20	1	0	4	
b)	whom my student can go to for help with a personal problem.	38%	50%	3%	0%	10%	40
	Students receive the support they need to prepare for the	ents receive the support 12 24		1	0	3	
c)	next grade level/life after high school.	30%	60%	3%	0%	8%	40
	This school offers students a	5	19	6	5	5	
d)	variety of extracurricular activities.	13%	48%	15%	13%	13%	40
	There is a teacher, counse to whom my student can go			40%	50%	8% (	N=40)
	There is a teacher, counse to whom my student can go t		aff member	38%	50%		N=40)
			problem.				
	Students receive the suppor the next grade le	t they need to evel/life after h	prepare for igh school.	30%	60%	8% (	N=40)
	This school o	ffers students extracurricul		13% 48'	% 15%	13% 13% (	N=40)
			F			_	
			ل %0	20% 4	40% 60%	80% 100%	



		Strongly Agree	Agree	Disagree	Strongly Disagree	Don't Know	Total Responses
	The principal and assistant	16	19	1	0	4	
a)	principal(s) make decisions that are in the best interests of all students.	40%	48%	3%	0%	10%	40
	The principal and assistant principal(s) clearly	) clearly		2	2 2		
b)	communicate the school's goals for the upcoming school year.	35%	50%	5%	5%	5%	40
	The principal and assistant principal(s) are visible on	21	10	1	0	8	
c)	campus throughout the school day.	53%	25%	3%	0%	20%	40
	The principal and assistant	20	14	3	0	3	
d)	principal(s) are visible at school events.	50%	35%	8%	0%	8%	40
	The principal and as decisions that are	in the best in	terests of all - students.	40%	48%	10% (	N=40)
	The principal and ass communicate the school	istant princip 's goals for th	oal(s) clearly	35%	50%		N=40)
		:	school year.				
	The principal and assista on campus th			53%	25%	20% (	N=40)
	The principal and assista		s) are visible hool events.	50%	35%	8% 8% (	N=40)
			0%	20% 4	40% 60%	80% 100%	

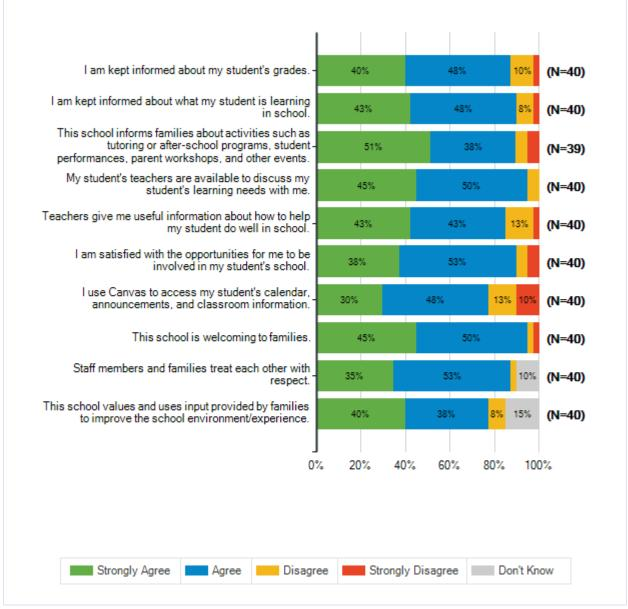


		Strongly Agree	Agree	Disagree	Strongly Disagree	Don't Know	, Total Responses
	ha ar aha waa ayailahla ta	2	3	1	0	0	-
(a)	he or she was available to talk to you.	33%	50%	17%	0%	0%	6
	he or she was courteous	2	2	1	0	1	
(b)	and listened to your concerns.	33%	33%	17%	0%	17%	6
	he or she responded to	2	3	1	0	0	
(c)	your concerns in a professional manner.	33%	50%	17%	0%	0%	6
	he or she resolved your	1	4	1	0	0	
(d)	he or she resolved your concerns.	17%	67%	17%	0%	0%	6
	he of and we		o taik to you.	5576	30 /8	17.8	(11-0)
	he or she wa	as available to	o talk to you	33%	50%	17%	(N=6)
	he or she was court	teous and liste	ened to your concerns.	33%	33%	17% 17%	(N=6)
	he or she respon	ded to your co professio	oncerns in a onal manner.	33%	50%	17%	(N=6)
	he or sh	e resolved yo	ur concerns	17%	67%	17%	(N=6)
			0%	. 20% 4	40% 60%	80% 100%	<i>′</i> •

#### How strongly do you agree or disagree with each of the following statements?

Below are statements about the relationship between you and your student's school. As you respond, please think about your experiences this school year.

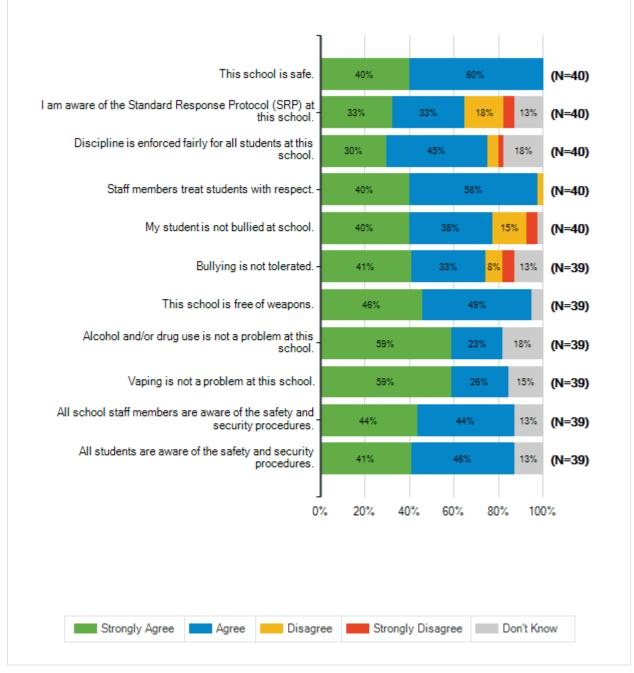
		Strongly Agree	Agree	Disagree	Strongly Disagree	Don't Know	Total Responses
	I am kent informed about my	16	19	4	1	0	
(a)	I am kept informed about my student's grades.	40%	48%	10%	3%	0%	40
	I am kept informed about	17	19	3	1	0	
(b)	what my student is learning in school.	43%	48%	8%	3%	0%	40
	This school informs families about activities such as tutoring or after-school	20	15	2	2	0	
(c)	programs, student performances, parent workshops, and other events	51%	38%	5%	5%	0%	39
	My student's teachers are	18	20	2	0	0	
(d)	available to discuss my student's learning needs with me.	45%	50%	5%	0%	0%	40
	Teachers give me useful	17	17	5	1	0	
(e)	information about how to help my student do well in school.	43%	43%	13%	3%	0%	40
	I am satisfied with the	15	21	2	2	0	
(f)	opportunities for me to be involved in my student's school.	38%	53%	5%	5%	0%	40
	I use Canvas to access my	12	19	5	4	0	
(g)	student's calendar, announcements, and classroom information.	30%	48%	13%	10%	0%	40
	This sub-sub-sub-sub-sub-sub-sub-sub-sub-sub-	18	20	1	1	0	
(h)	This school is welcoming to families.	45%	50%	3%	3%	0%	40
	<b>.</b>	14	21	1	0	4	
(i)	Staff members and families treat each other with respect.	35%	53%	3%	0%	10%	40
	This school values and uses input provided by families to	16	15	3	0	6	
(j)	improve the school environment/experience.	40%	38%	8%	0%	15%	40



How strongly do you agree or disagree with each of the following statements?

Below are statements related to safety and behavior. As you respond, please think about your experiences this school year.

		Strongly Agree	Agree	Disagree	Strongly Disagree	Don't Know	Total Responses
		16	24	0	0	0	
(a)	This school is safe.	40%	60%	0%	0%	0%	40
	I am aware of the Standard	13	13	7	2	5	
(b)	Response Protocol (SRP) at this school.	33%	33%	18%	5%	13%	40
		12	18	2	1	7	
(c)	Discipline is enforced fairly for all students at this school.	30%	45%	5%	3%	18%	40
	Staff members treat students	16	23	1	0	0	
d)	with respect.	40%	58%	3%	0%	0%	40
		16	15	6	2	1	
e)	My student is not bullied at school.	40%	38%	15%	5%	3%	40
		16	13	3	2	5	
(f)	Bullying is not tolerated.	41%	33%	8%	5%	13%	39
	This school is free of	18	19	0	0	2	
(g)	weapons.	46%	49%	0%	0%	5%	39
	Alcohol and/or drug use is not	23	9	0	0	7	
(h)	a problem at this school.	59%	23%	0%	0%	18%	39
	Vaping is not a problem at	23	10	0	0	6	
(i)	this school.	59%	26%	0%	0%	15%	39
	All school staff members are	17	17	0	0	5	
(j)	aware of the safety and security procedures.	44%	44%	0%	0%	13%	39
	All students are aware of the	16	18	0	0	5	
(k)	safety and security procedures.	41%	46%	0%	0%	13%	39



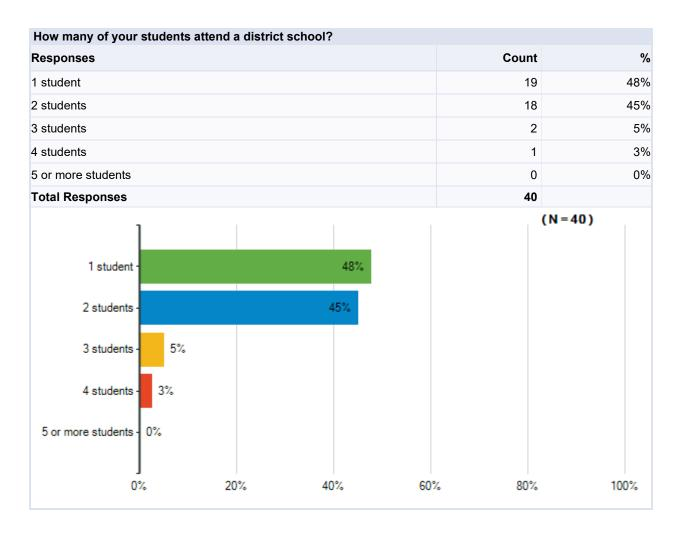
		Strongly Agree	Agree	Disagree	Strongly Disagree	Don't Know	Total Responses
		18	20	1	1	0	
a)	My student's school is clean.	45%	50%	3%	3%	0%	40
	My student has the resources	18	21	0	0	1	
b)	My student has the resources needed for classes.	45%	53%	0%	0%	3%	40
	My student's school is well- maintained, with working air	19	19	1	1	0	
c)	conditioning and heat, adequate lighting, and well- kept grounds.	48%	48%	3%	3%	0%	40
							-
	Му	student's sch	ool is clean	45%	50	%	N=40)
	My student has the resou	irces needed	for classes	45%	53	3% (	N=40)
	My student's school is well- air conditioning and he	at, adequate		48%	48	8% (	N=40)
			[				
			0%	20% 4	40% 60%	80% 100%	

Culture and ClimateThinking about Thomas Elementary , how strongly do you agree or disagree with each of the following statements?

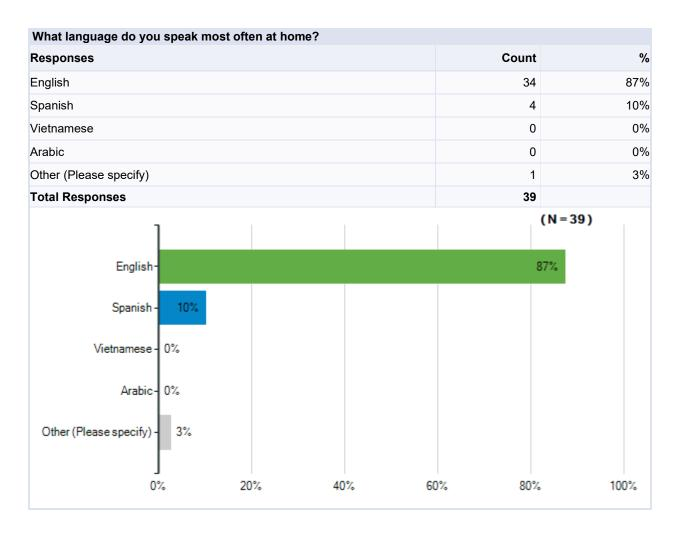
Culture and ClimateThinking about Thomas Elementary , how strongly do you agree or disagree with each of the following statements?

		Strongly Agree	Agree	Disagree	Strongly Disagree	Don't	Know	, Total Responses
	School leaders and staff at my student's school are	24	14	0	0	2		
(a)	welcoming to families of all cultures.	60%	35%	0%	0%	5%		40
	School leaders and staff at my student's school are	22	14	0	0	4		
(b)	welcoming to families of all economic backgrounds.	55%	35%	0%	0%	10%		40
	School leaders and staff at my student's school are	24	13	0	0	3		
(c)	welcoming to families of all races/ethnicities.	60%	33%	0%	0%	8%		40
	School leaders and staff at my student's school are	24	13	0	0	3		
(d)	welcoming to families of all religions.	60%	33%	0%	0%	8%		40
	School leaders and staff at my student's school are	22	13	0	0	5		
(e)	welcoming to families who speak languages other than English.	55%	33%	0%	0%	13%		40
	School leaders and staff a welcoming	at my student's to families of a	school are _ all cultures.	60%		35%		(N=40)
	School leaders and staff a welcoming	at my student's   to families of a	school are _ all cultures.	60%		35%		(N=40)
	School leaders and staff a welcoming to families of a	Il economic bao	ckgrounds. <sup>-</sup>	55%		35%	10%	(N=40)
	School leaders and staff a welcoming to famili	at my student's es of all races/	school are ethnicities.	60%		33%	8%	(N=40)
	School leaders and staff a welcoming	at my student's to families of al	school are Il religions.	60%		33%	8%	(N=40)
	School leaders and staff a welcoming to families who sp	at my student's beak languages	school are other than - English.	55%	:	33%	13%	(N=40)
			] 0%	20% 4	0% 60%	80%	100%	6

Responses			Count	%
Pre-Kindergarten			0	0%
Kindergarten			5	13%
Grade 1			5	13%
Grade 2			5	13%
Grade 3			8	20%
Grade 4			6	15%
Grade 5			11	28%
Grade 6			0	0%
Grade 7			0	0%
Grade 8			0	0%
Grade 9			0	0%
Grade 10			0	0%
Grade 11			0	0%
Grade 12			0	0%
Total Responses			40	
Pre-Kindergarten - 0% Kindergarten - 13% Grade 1 - 13% Grade 2 - 13% Grade 3 - 20% Grade 4 - 15% Grade 5 - Grade 5 - Grade 6 - 0% Grade 7 - 0% Grade 8 - 0% Grade 9 - 0% Grade 10 - 0% Grade 11 - 0%	28%		(N=4	0)
Grade 12 - 0%				
0% 2	20% 40%	60%	80%	100%



anbsp Does your student receive any of the following services at this	s school?		
	Yes	No	Total Responses
	5	33	
a) Special Education	13%	87%	38
	4	34	
o) English Language Learner	11%	89%	38
	5	33	
c) Gifted Education	13%	87%	38
	6	33	
) Disability Accommodations (504 Plan)	15%	85%	39
Special Education 18%	07.8		(19=38)
Special Education- 13%	87%		(N=38)
English Language Learner - 11%	89%		(N=38)
Gifted Education - 13%	87%		(N=38)
Disability Accommodations (504 Plan)- 15%	85%		(N=39)
	% 40% 60%	80% 1	00%
			_
Yes No			



What are the best ways for the so				
Responses			Count	Q
Mail			3	89
Email			39	989
Telephone			22	559
Website			7	189
Notices brought home by student			20	509
In-person meetings			11	289
Other (Please specify)			0	09
Total Unique Responses			40	
Total Responses			102	
			( N	=40)
Mail -	8%			
Mail - Email -	8%			98%
	8%	55%		98%
Email -	8%	55%		98%
Email - Telephone -		55%		98%

 0%
 20%
 40%
 60%
 80%
 100%

 Note: Multiple answers per participant possible. Percentages added may exceed 100 since a participant may select more than one answer for this question.

Other (Please specify)

0%

Responses				Count	9
Email				33	83%
District All-Call system (Skylert)				0	0%
District website				1	3%
Facebook				0	0%
Twitter		0	0%		
Notice brought home by student		5	13%		
From another parent		0	0%		
From a District employee				1	3%
Local news media (TV, radio, newspaper, website)				0	0%
Other (Please specify)				0	0%
Total Responses				40	
1	i	1	1	(	N = 40)
Email -				8	3%
District All-Call system (Skylert)-	0%				
District website-	3%				
Facebook-	0%				
Twitter-	0%				
Notice brought home by student-	13%				
From another parent -	0%				
	3%				
From a District employee-					
From a District employee- Local news media (TV, radio, newspaper, website) -	-				
Local news media (TV, radio, newspaper, website) -	0%				